# **COMMON MULTI-SLIDE CONFIGURATIONS** XP PX PX/XP XO PXX **XXP** XXO OXX PXXX XXXP 90° PXX/XXP PXXX/XP 90° OX/XO OXXX XXXO OXXXX XXXXXP PXXXXX XXXXO OXX/XO PXXX/XXXP

## Andersen E-Series Panels Types

### Multi-slide Doors & Windows

SP1 French panels 4 11/16" stiles & top rail with 8" bottom rail	SP2 4 11/16" stiles & top rail with 12" bottom rail	SP1R2 Panels <sup>2</sup> 4 11/16" stiles & top rail with 8" bottom rail with a raised bottom panel	SP2M1 Panels SP2 panel stiles and rails with a mid-rail
SP4 Panels 4 11/16" stiles and rails	SP3 Patio Panel <sup>1</sup> 2 3/4" Stiles and rails	SP1R1 Panels <sup>2</sup> 4 11/16" stiles & top rail with 8" bottom rail with two raised bottom panels	SP2M2 Panels SP2 panel stiles and rails with a low mid-rail
4 11/10 Stiles allu Talis	2 3/4 Stiles and rails	with two farsed bottom panels	
SP1M1 Panels  SP1 panel stiles and rails with a mid-rail	SP1M2 Panels SP1 panel stiles and rails with a low mid-rail		

#### LEGEND:

- 1. Only available for MS windows and doors up to 108"
- 2. Only available in standard Out-swing/In-swing panel widths

## Sierra Pacific WI Panels Types

### Multi-slide Doors & Windows

French panels <sup>1**, 2</sup>	1/4 Panel Insert	
4 1/2" stiles & top rail with 7 1/2" bottom rail <sup>1b</sup>	French panel dimensions with	
	a flat panel on the bottom part of the door	
	1/2 Panel Insert	
Narrow Stiles and Rails	French panel dimensions with	
2 7/8" Stiles and Rails	a flat panel on the bottom part of the door	

#### LEGEND:

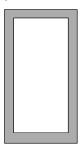
- 1. The bottom rail height changes depending on the panel height.
- \*\* Alternate stile options: 2 7/8, 4 1/2" or 6 1/2" and alternate bottom rail options: 2 7/8", 4 1/2", 6 1/2", 7 1/2", 9 1/2", and 12".
- 2. Midrail options are also available for French panels

## Windsor Panels Types

### Multi-slide Doors & Windows


### French panels<sup>1</sup>

4 7/8" stiles, 5 3/16" top rail with 8 9/16" bottom rail



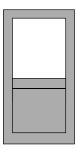
### Narrow Stile Pinnacle Sliding Door<sup>2</sup>

3" Stiles and rails



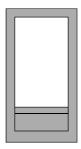
### 1/2 Lite Panel Doors<sup>3</sup>

French panel dimensions with a flat panel on the bottom half of the door



#### 3/4 Lite Panel Doors<sup>3</sup>

French panel dimensions with a flat panel on the bottom quarter of the door



#### LEGEND:

- 1. Midrails are also available for French panels
- 2. Only available for MS windows and doors up to 96"
- 3. Only available in standard sizes up to 9-0 tall